















GUAMCOMMUNITYCOLLEGE

FACTBOOK

2017-2018 | **Volume 12**



Graduation Rate

College-level students

150% Graduation Rate

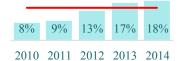
The percentage of first-time, full-time, degree-seeking students in the Fall semester who graduated within three years if enrolled in an associate's degree program or within one-and-a-half years if enrolled in a certificate program.

150% Graduation Rate

—— Standard (15%)

The standard is 15% of Fall Cohort students will graduate within 150% of normal time to completion.

- ⇒ The 150% graduation rate for each Fall Cohort has increased since 2010.
- ⇒ The 150% graduation rate for Fall Cohorts 2013 (17%) and 2014 (18%) is above the standard (15%).



200% Graduation Rate

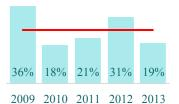
The percentage of first-time, full-time, degree-seeking students in the Fall semester who graduated within four years if enrolled in an associate's degree program or within two years if enrolled in a certificate program.

200% Graduation Rate

—— Standard (25%)

The standard is 25% of Fall Cohort students will graduate within 200% of normal time to completion.

- ⇒ The 200% graduation rate for each Fall cohort ranged from 18% (Fall 2010) to 36% (Fall 2009).
- ⇒ The 200% graduation rate is above the standard (25%) for Fall Cohorts 2009 (36%) and 2012 (31%).



Program Completion

Degree & Certificate

Degree Completion

The number of Associate of Arts and Associate of Science degrees that were awarded during the academic year.

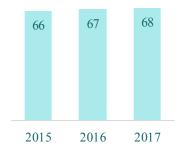
Number of Degrees Awarded



Certificate Completion

The number of Certificates that were awarded during the academic year.

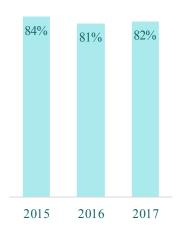
Number of Certificates Awarded



Student Course Completion

The percentage of students who successfully passed courses out of the total number of courses that were taken during the Fall semester of each year. The course completion rate includes both credit and non-credit courses.

Course Completion Rate



Transfer

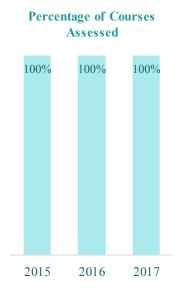
The number of students who transferred from GCC to University of Guam (UOG), a four-year institution that has existing articulation agreements for General Education courses, non-General Education courses, and several degree programs in their entirety with GCC.

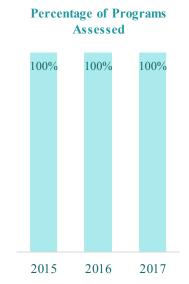
Number of Transfer Students to UOG



Student Learning Outcomes

The percentage of courses/programs assessed out of the total number of courses/programs offered during the academic year. The total number of courses/programs excludes archived courses/programs.

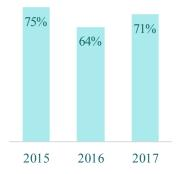




Licensure Pass Rate

The percentage of students who passed a licensure exam. The licensure pass rate for graduates only includes programs for which students must pass an exam in order to work in their field of study.

Licensure Pass Rate: Practical Nursing (CERT)

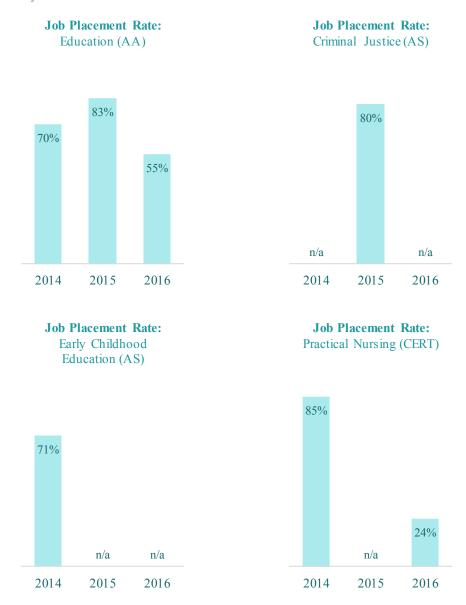


Note:

The examination pass rate for graduates with a Certificate in Practical Nursing includes both first-time test-takers and test-takers who re-took the exam in subsequent years. The pass rate reported to the Guam Board of Nursing Examiners(GBNE) is based only on the result of first-time test-takers.

Job Placement Rate

The percentage of graduates (i.e. students completing a career-technical education program or certificate program) from each academic year who were employed in a job aligned to their program of study.



Notes:

The job placement rate is only reported for programs where at least 10 students completed in the designated academic year <u>and</u> at least 10 students were contacted. "N/A" (not applicable) denotes a year in which the two criteria were not met for the program.

The job placement rate for each designated year is as of April in the following year.

Data was extracted from GCC's Student Information System Operational Data Store and phone surveys of GCC graduates conducted August 2014 to April 2017.